

INSTALLATION MANUAL

Thank you for purchasing a Lucide original!

This manual will hopefully guide you easily through the installation process. We aim to inspire and illuminate our clients by offering trendy, high-quality and affordable lighting.

Welcome to the community of #illuminatesyourworld

DISCOVER OUR COLLECTION!



Visit our website and discover our entire collection

CURIOUS ABOUT OUR BRAND?



Our brand video gives you a glimpse behind the scenes at Lucide

#ILLUMINATESYOURWORLD



Take a look at how others around the world use Lucide products

Follow us for the latest lighting trends!












LUCIDE





General

Dimensions LxWxH: 2,1cm x 2,1cm x 5,2cm

Main material: Ceramics Color: White and Transparant

Style: Modern Shape: Capsule Weight: 0,02kg Warranty: 30 Days Lumen: 1 x 260lm

Colour temperature: 2600K Beam angle (if directional): 80° Color Rendering Index: 80 Expected lifetime: 20000h

Specifications

Dimmable: Yes

Adjustable in height: Not In Height Adjustable

Directional: Not Directional Cable: No Cable On Product Sensor: Without Sensor Control: Light Switch Control Power supply: Adapter/Power Grid

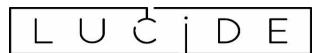
IP-class: 20 Electric class: 2

Number of light sources: 1

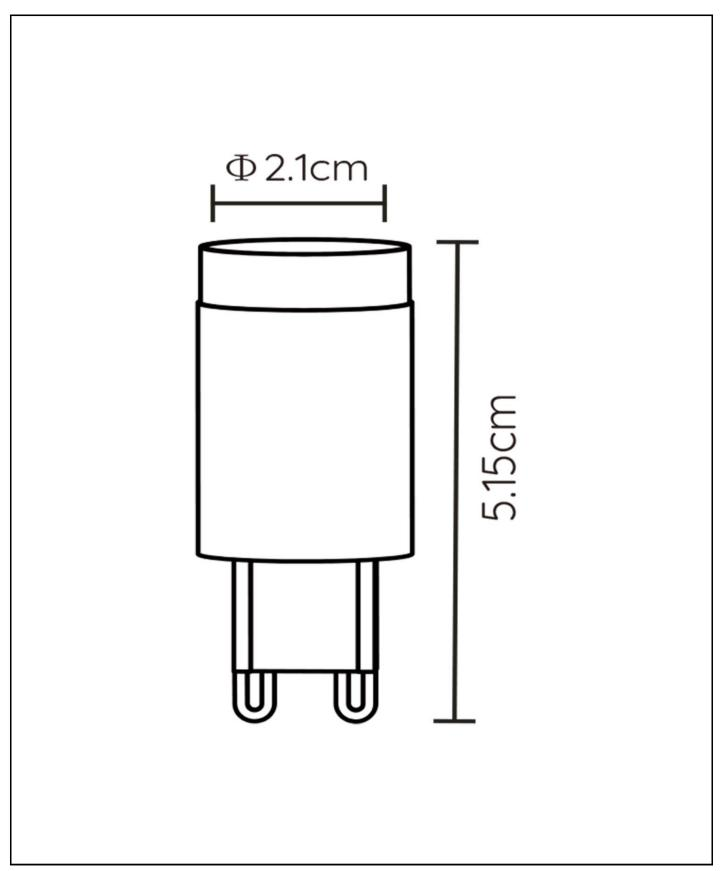
Lamp socket: G9 Wattage: 1 x 3W

Power requirements: 220-240V~50Hz

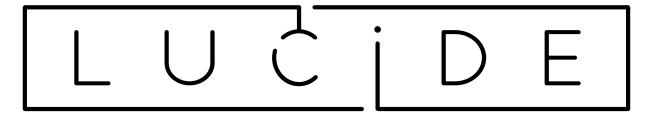




G9 Item number: 49097/03/31 EAN code: 5411212491909



For more specifications or dimensions of this product please visit www.lucide.com



ILLUMINATES YOUR WORLD

LUCIDE NV

LUCIDE NV BISSCHOPPENHOFLAAN 145, 2100 DEURNE, BELGIUM

info@lucide.com tel: +32(0)3 366 22 04

www.lucide.com