

# INSTALLATION MANUAL

## Thank you for purchasing a Lucide original!

This manual will hopefully guide you easily through the installation process. We aim to inspire and illuminate our clients by offering trendy, high-quality and affordable lighting.

Welcome to the community of #illuminatesyourworld

### DISCOVER OUR COLLECTION!



Visit our website and discover our entire collection

### **CURIOUS ABOUT OUR BRAND?**



Our brand video gives you a glimpse behind the scenes at Lucide

### #ILLUMINATESYOURWORLD



Take a look at how others around the world use Lucide products

Follow us for the latest lighting trends!












# LUĈIDE





### General

Dimensions LxWxH: 12,5cm x 12,5cm x 17,5cm

Main material: Glass

Color: Opal Style: Vintage Shape: Globe Weight: 0,10kg Warranty: 30 Days Lumen: 1 x 1080lm

Colour temperature: 2700K Beam angle (if directional): 360° Color Rendering Index: 80 Expected lifetime: 15000h

### Specifications

Dimmable: Yes

Sensor: Without Sensor Control: Light Switch Control Power supply: Adapter/Power Grid

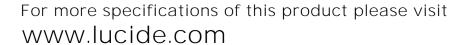
IP-class: 20 Electric class: 2

Number of light sources: 1

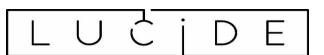
Lamp socket: E27 Wattage: 1 x 8W

Power requirements: 220-240V~50Hz

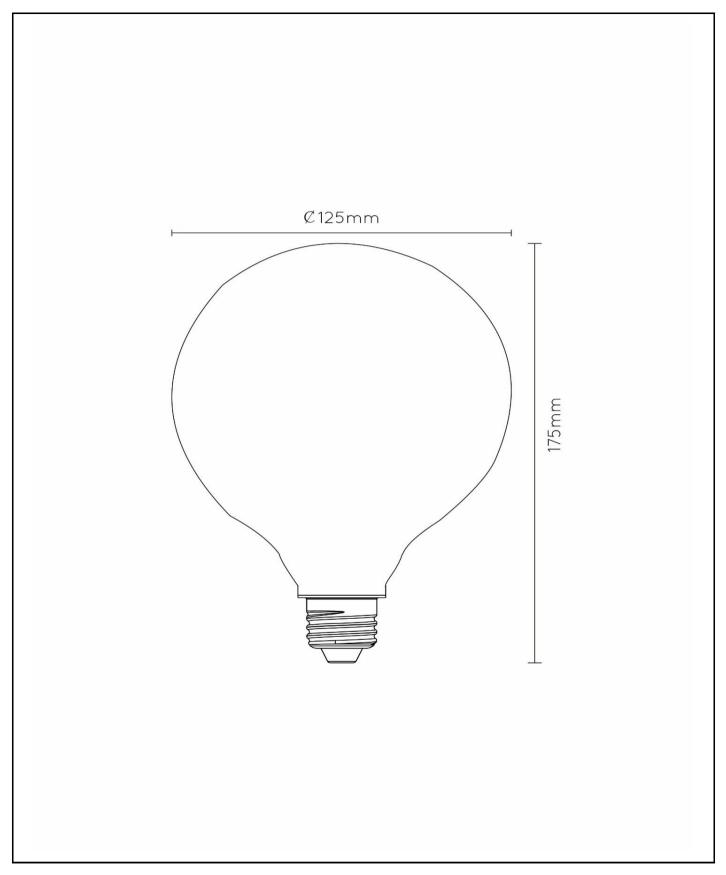
step 1 - 0 lm step 2 - 180 lm step 3 - 450 lm step 4 - 1080 lm



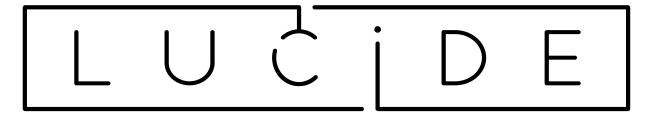




G125 Item number: 49067/08/61 EAN code: 5411212491596



For more specifications or dimensions of this product please visit www.lucide.com



## ILLUMINATES YOUR WORLD

### **LUCIDE NV**

LUCIDE NV BISSCHOPPENHOFLAAN 145, 2100 DEURNE, BELGIUM

info@lucide.com tel: +32(0)3 366 22 04

www.lucide.com