

ILLUMINATES YOUR WORLD

INSTALLATION MANUAL

Thank you for purchasing a Lucide original!

This manual will hopefully guide you easily through the installation process. We aim to inspire and illuminate our clients by offering trendy, high-quality and affordable lighting.

Welcome to the community of #illuminatesyourworld

DISCOVER OUR COLLECTION!



Visit our website and discover our entire collection

CURIOUS ABOUT OUR BRAND?



Our brand video gives you a glimpse behind the scenes at Lucide

#ILLUMINATESYOURWORLD




Take a look at how others around the world use Lucide products

Follow us for the latest lighting trends!









General

Dimensions LxWxH: 8cm x 8cm x 12,2cm Main material: Glass Color: Opal Style: Vintage Shape: Globe Weight: 0,04kg Warranty: 30 Days Lumen: 1 x 1080lm Colour temperature: 2700K Beam angle (if directional): 360° Color Rendering Index: 80 Expected lifetime: 15000h

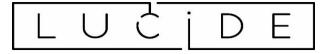
Specifications

Dimmable: Yes Sensor: Without Sensor Control: Light Switch Control Power supply: Adapter/Power Grid IP-class: 20 Electric class: 2 Number of light sources: 1 Lamp socket: E27 Wattage: 1 x 8W Power requirements: 220-240V-50Hz

step 1 - 0 lm step 2 - 180 lm step 3 - 450 lm step 4 - 1080 lm

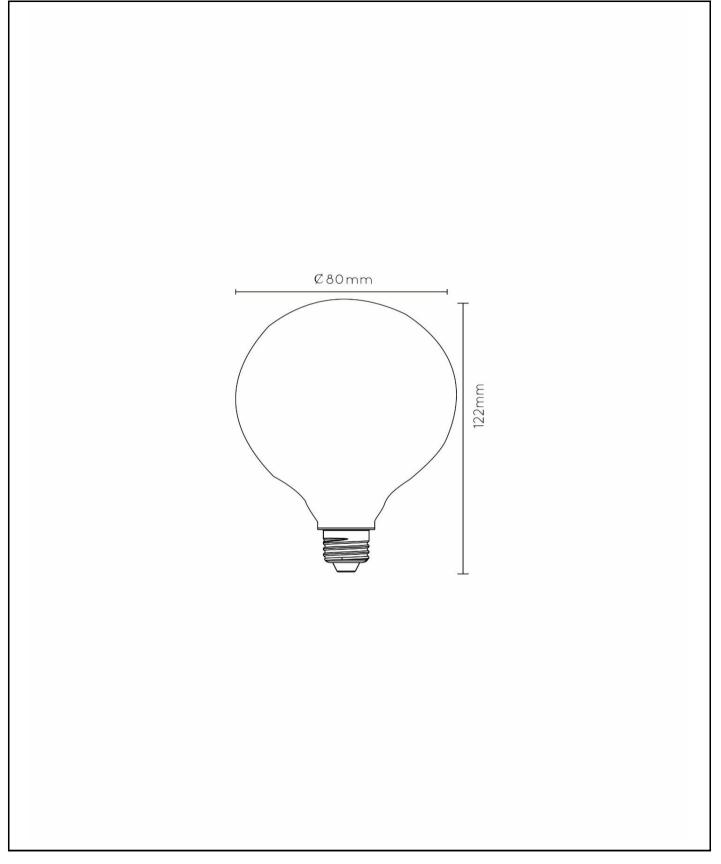
For more specifications of this product please visit www.lucide.com





G80

Item number: 49066/08/61 EAN code: 5411212491589



LUĈE

ILLUMINATES YOUR WORLD

LUCIDE NV

LUCIDE NV BISSCHOPPENHOFLAAN 145, 2100 DEURNE, BELGIUM

info@lucide.com tel: +32(0)3 366 22 04

www.lucide.com