

# INSTALLATION MANUAL

## Thank you for purchasing a Lucide original!

This manual will hopefully guide you easily through the installation process. We aim to inspire and illuminate our clients by offering trendy, high-quality and affordable lighting.

Welcome to the community of #illuminatesyourworld

### DISCOVER OUR COLLECTION!



Visit our website and discover our entire collection

### **CURIOUS ABOUT OUR BRAND?**



Our brand video gives you a glimpse behind the scenes at Lucide

### #ILLUMINATESYOURWORLD



Take a look at how others around the world use Lucide products

Follow us for the latest lighting trends!











# LUCIDE



Item number: 49046/03/62 EAN code: 5411212491343 ENERG\*

Lucide

49046-03-62

A

B

C

D

E

F

G

G

G

Wh/1000h

### General

Dimensions LxWxH: 4,5cm x 4,5cm x 7,7cm

Main material: Glass

Color: Amber Style: Vintage Shape: Bullet Weight: 0,01kg Warranty: 30 Days Lumen: 1 x 165lm

Colour temperature: 2200K Beam angle (if directional): 360° Color Rendering Index: 80 Expected lifetime: 15000h

### Specifications

P45

Dimmable: Yes

Sensor: Without Sensor Control: Light Switch Control Power supply: Adapter/Power Grid

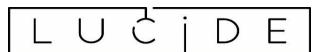
IP-class: 20 Electric class: 1

Number of light sources: 1

Lamp socket: E14 Wattage: 1 x 3W

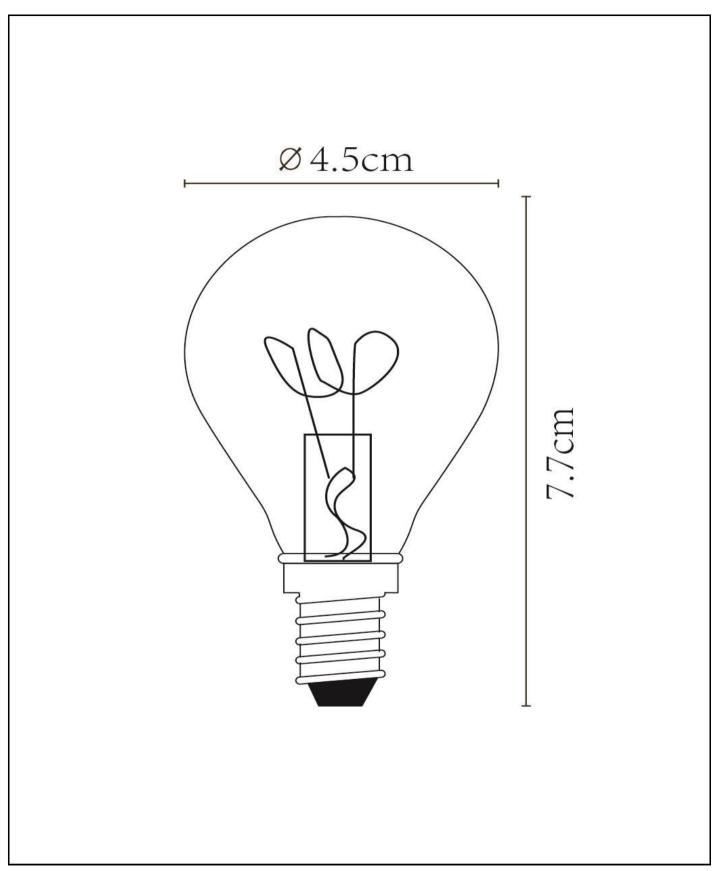
Power requirements: 220-240V~50Hz

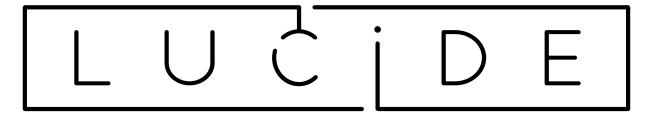




P45

Item number: 49046/03/62
EAN code: 5411212491343





## ILLUMINATES YOUR WORLD

### **LUCIDE NV**

LUCIDE NV BISSCHOPPENHOFLAAN 145, 2100 DEURNE, BELGIUM

info@lucide.com tel: +32(0)3 366 22 04

www.lucide.com