

INSTALLATION MANUAL

Thank you for purchasing a Lucide original!

This manual will hopefully guide you easily through the installation process. We aim to inspire and illuminate our clients by offering trendy, high-quality and affordable lighting.

Welcome to the community of #illuminatesyourworld

DISCOVER OUR COLLECTION!



Visit our website and discover our entire collection

CURIOUS ABOUT OUR BRAND?



Our brand video gives you a glimpse behind the scenes at Lucide

#ILLUMINATESYOURWORLD



Take a look at how others around the world use Lucide products

Follow us for the latest lighting trends!









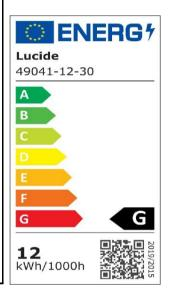


LUĈ¡DE



Item number: 49041/12/30 EAN code: 5411212491299

ES111



General

Dimensions LxWxH: 11cm x 11cm x 7cm

Main material: Pvc Color: Black and Silver

Style: Modern Shape: Reflector Weight: 0,21kg Warranty: 30 Days Lumen: 1 x 820lm

Colour temperature: 2200K Beam angle (if directional): 40° Color Rendering Index: 95 Expected lifetime: 30000h

Specifications

Dimmable: Yes

Sensor: Without Sensor Control: Light Switch Control Power supply: Adapter/Power Grid

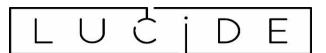
IP-class: 20 Electric class: 2

Number of light sources: 1

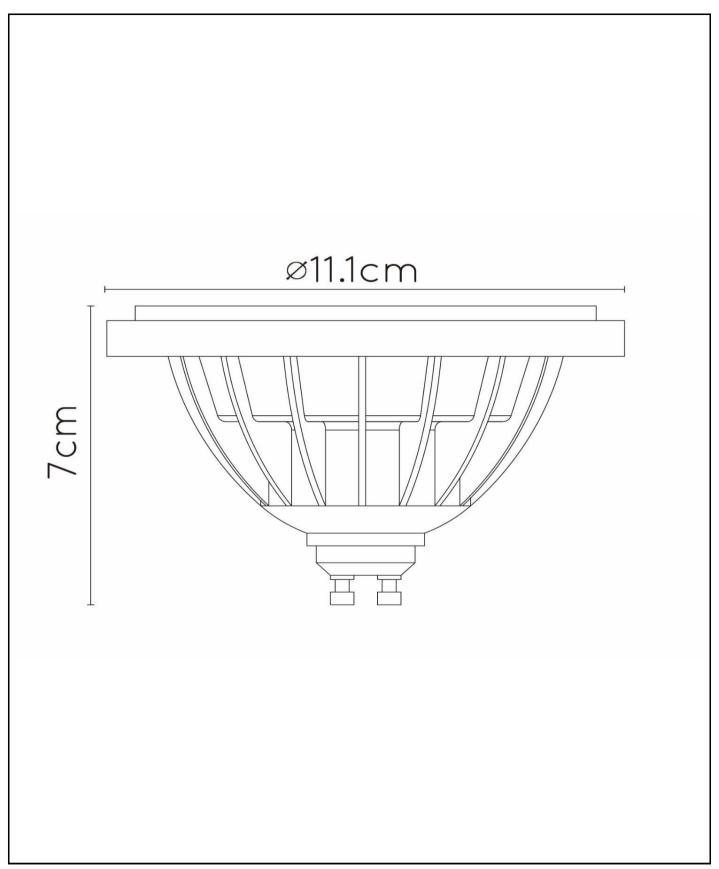
Lamp socket: GU10 Wattage: 1 x 12W

Power requirements: 220-240V~50Hz

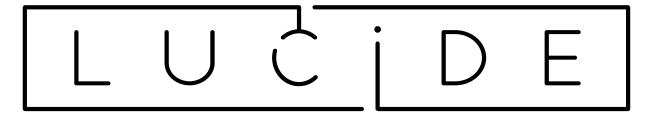




ES111 Item number: 49041/12/30 EAN code: 5411212491299



For more specifications or dimensions of this product please visit www.lucide.com



ILLUMINATES YOUR WORLD

LUCIDE NV

LUCIDE NV BISSCHOPPENHOFLAAN 145, 2100 DEURNE, BELGIUM

info@lucide.com tel: +32(0)3 366 22 04

www.lucide.com