

ILLUMINATES YOUR WORLD

INSTALLATION MANUAL

Thank you for purchasing a Lucide original!

This manual will hopefully guide you easily through the installation process. We aim to inspire and illuminate our clients by offering trendy, high-quality and affordable lighting.

Welcome to the community of #illuminatesyourworld

DISCOVER OUR COLLECTION!



Visit our website and discover our entire collection

CURIOUS ABOUT OUR BRAND?



Our brand video gives you a glimpse behind the scenes at Lucide

#ILLUMINATESYOURWORLD




Take a look at how others around the world use Lucide products

Follow us for the latest lighting trends!









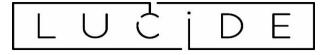
General

Dimensions LxWxH: 12,5cm x 12,5cm x 17,5cm Main material: Glass Color: Amber Style: Vintage Shape: Globe Weight: 0,15kg Warranty: 30 Days Lumen: 1 x 380lm Colour temperature: 2200K Beam angle (if directional): 360° Color Rendering Index: 80 Expected lifetime: 15000h

Specifications

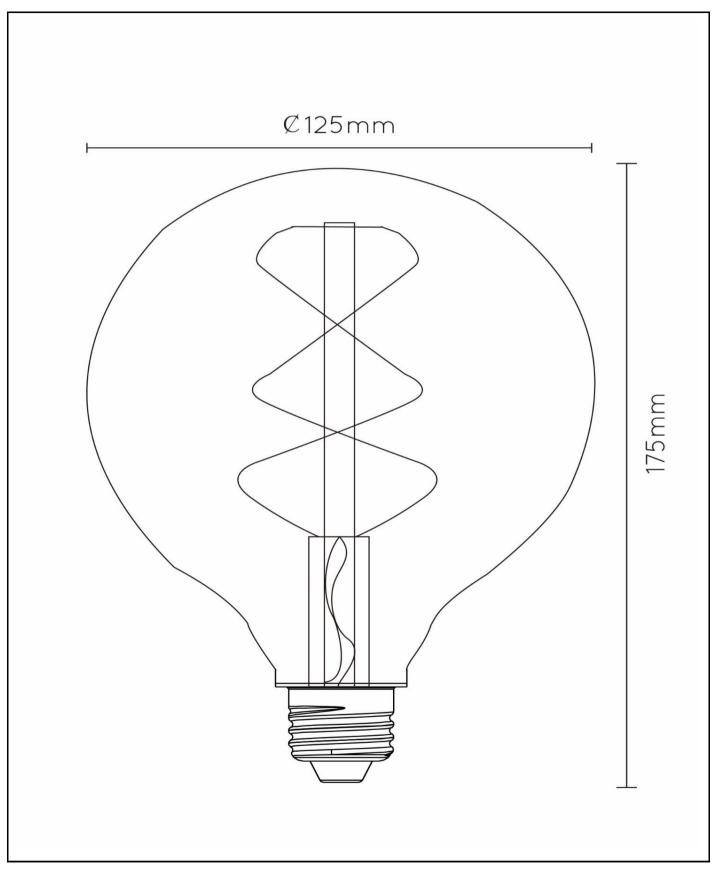
Dimmable: Yes Adjustable in height: Not In Height Adjustable Directional: Not Directional Sensor: Without Sensor Control: Light Switch Control Power supply: Adapter/Power Grid IP-class: 20 Electric class: 1 Number of light sources: 1 Lamp socket: E27 Wattage: 1 x 4,9W Power requirements: 220-240V-50Hz





G125

Item number: 49033/05/62 EAN code: 5411212491053



For more specifications or dimensions of this product please visit WWW.lucide.com

LUĈIDE

ILLUMINATES YOUR WORLD

LUCIDE NV

LUCIDE NV BISSCHOPPENHOFLAAN 145, 2100 DEURNE, BELGIUM

info@lucide.com tel: +32(0)3 366 22 04

www.lucide.com